

PROJECT NAME	LOCATION		AIA#
ITEM #	QTY	Model #	SIS#

# **SPEC SERIES®**

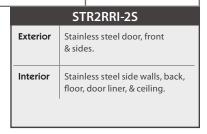
ROLL-IN SOLID SWING DOOR REFRIGERATOR

models

STR2RRI-2S

STA2RRI-2S

STG2RRI-2S

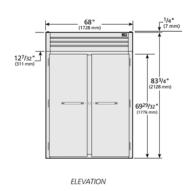


	E		
		I	
<b>-1</b> > <b>(</b> ) > <b>(</b>	_		
		I	

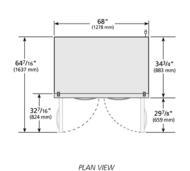
STA2RRI-2S		
Exterior	Stainless steel door, front & sides.	
Interior	Aluminum side walls & back. Stainless steel floor & ceiling.	

STG2RRI-2S		
Exterior	Stainless steel door, with matching aluminum sides.	
Interior	Aluminum side walls & back. Stainless steel floor & ceiling.	

### plan view







 $Specifications \ subject \ to \ change \ without \ notice.$  Chart dimensions are rounded up to the nearest \%" (millimeters rounded up to the next whole number).

SPECIFICATIONS			
Dimensions	in.	mm.	
Length	68	1728	
Depth †	34¾	883	
Height *	83¾	2128	
Electrical	U.S.	International	
Horsepower	1/2	N/A	
Amps	11.8	N/A	
Voltage	115/60/1		
NEMA	5-15P		
Cord Length	9 ft.	2.74 M.	



† Depth does not include 41/4" (108 mm) for ramp.

\* Height does not include 1" (26 mm) for system mechanical components.







AVAILABLE AT



PROJECT NAME	LOCATION		AIA#
ITEM #	QTY	Model #	SIS#

## **SPEC SERIES®**

ROLL-IN SOLID SWING DOOR REFRIGERATOR

models

STR2RRI-2S STA2RRI-2S

STG2RRI-2S



### standard features

#### REFRIGERATION SYSTEM

- Factory engineered, selfcontained, capillary tube system using environmentally friendly (CFC free) 134A refrigerant.
- Extra large evaporator coil balanced with higher horsepower compressor and large condenser maintains cabinet temperatures of 33°F to 38°F (.5°C to 3.3°C) for the best in food preservation.
- Sealed, cast iron, selflubricating evaporator fan motor(s) and larger fan blades give True roll-in's a more efficient low velocity, high volume airflow design. This unique design ensures faster temperature recovery and shorter run times in the busiest of foodservice environments.
- Top mounted refrigeration system with evaporator positioned out of food zone to maximize capacity.

#### **CABINET CONSTRUCTION**

- Insulation entire cabinet structure and solid door are foamed-in-place using a high density, polyurethane insulation that has zero ozone depletion potential (ODP) and zero global warming potential (GWP).
- Designed to accept roll-in racks (inboard castors) with maximum dimensions of 27"L x 29"D x 66"H (686 mm x 737 mm x 1677 mm)(supplied by others).
- One (1) heavy gauge stainless steel ramp.

#### **DOORS**

- Lifetime guaranteed bolt style door locks standard.
- Lifetime guaranteed heavy duty all metal working door handle.
- Positive seal self-closing door with 120° stay open feature.
   Lifetime guaranteed external cam lift door hinges, Three (3) per door section.
- Magnetic door gasket of one piece construction, removable without tools for ease of cleaning.

#### LIGHTING

Interior lighting, safety shielded.

#### **MODEL FEATURES**

- Exterior digital temperature display, available with either °F or °C.
- Evaporator epoxy coated to eliminate the potential of corrosion
- Interior bumpers protect cabinet walls from abuse caused by roll-in carts.
- NSF/ANSI Standard 7 compliant for open food product.

#### **ELECTRICAL**

 Unit completely pre-wired at factory and ready for final connection to a 115/60/1 phase, 15 amp dedicated outlet. Cord and plug set included.

#### OPTIONAL FEATURES/ ACCESSORIES

(upcharge & lead times may apply)

- Stainless back. (STR, STA, STG)
- Field reversible hinge.

#### WARRANTY\*

Three year warranty on all parts and labor and an additional 2 year warranty on compressor. (U.S.A. only)

RESIDENTIAL APPLICATIONS: TRUE assumes no liability for parts or labor coverage for component failure, factory defect or any other damages for units installed in non-commercial foodservice or residential applications.

METRIC DIMENSIONS ROUNDED UP TO THE NEAREST WHOLE MILLIMETER

SPECIFICATIONS SUBJECT TO CHANGE WITHOUT NOTICE

