

Outperform every day.

Item Number:

Quantity:

Signature Server[®] Utility Stations with Stainless Steel Counters







ITEMS

IILIIIO		
Item No.	Length	Height
37020		34" (86 cm)
36120	28" (71 cm)	30" (76 cm)
36220		27" (76 cm)
37021		34" (86 cm)
36121	46" (117 cm)	30" (76 cm)
36221		27" (76 cm)
37022		34" (86 cm)
36122	60" (152 cm)	30" (76 cm)
36222		27" (76 cm)
37023		34" (86 cm)
36123	74" (188 cm)	30" (76 cm)
36223		27" (76 cm)
98711	88" (224 cm)	34" (86 cm)

STANDARD FEATURES

- Reinforced stainless steel unibody construction provides extra durability in a lightweight, mobile base
- Base is 18-gauge 400 series stainless steel with applied black laminate
- Top is one-piece 16-gauge 300 series stainless steel
- Heavy-duty 4" (10 cm) swivel casters with brakes

Note:Signature Server® equipment orders cannot be canceled or returned.

WARRANTY

All models shown come with Vollrath's standard warranty against defects in materials and workmanship. For full warranty details, please refer to www.Vollrath.com.

OPTIONS

BASE COLOR

□Black Laminate (Standard)
□Matte Laminate. Specify manufacturer/color:

□Wood Grain. Specify manufacturer/color:

□Stainless Steel

Vinyl Wrap

□Food Words □Food Images □Bubbles □Checkerboard

COUNTERTOP MATERIAL

□18 Ga Stainless Steel (Standard)
□14 Ga Stainless Steel
□Textured Stainless Steel

BREATH GUARD STYLE

See Breath Guard Spec Sheet.

□Classic Cafeteria, Dbl. Shelf

□Classic Economy Buffet

For Stainless Steel Countertops Only

□Classic Cafeteria, Single Shelf □NSF □Stnd

□NSF □Stnd

□NSF □Stnd

□NSF □Stnd

□NSF □Stnd

□NSF □Stnd

□Access [®] - Adjustable	□NSF □Stnd
□Access [®] - Non-Adjustable	□NSF □Stnd
Traditional Style	
□Double-Sided Buffet	□NSF □Stnd
□Single-Sided Buffet	□NSF □Stnd
□Single-Sided Buffet w/ Shelf	□NSF □Stnd
□Cafeteria with Top Shelf	□NSF □Stnd
□Vertical Cafeteria	□NSF □Stnd
Progressive Style	
□Double-Sided Buffet	□NSF □Stnd

□Cafeteria with Top Shelf						
Contemporary Style						
□Double-Sided Buffet						

□Single-Sided Buffet

□Single-Sided Buffet w/ Shelf

□Double-Sided Buffet	□NSF □Stnd
□Single-Sided Buffet w/ Shelf	□NSF □Stnd
□Single-Sided Buffet	□NSF □Stnd
□Cafeteria with Top Shelf	□NSF □Stnd

BREATH GUARD COLOR

Progressive and Traditional

□Gray Hammer (Progressive Only)
□Aluminum (Traditional Only)
□Chrome □ Brass Powder Coat
□Blk. 80% Gloss □ Blk. Hammer Semi-Gloss
□Copper Vein □White Hammer
□Silver Vein □Black/White

Contemporary

□Brushed □Black 80% Gloss
Stainless Steel □Brass Powder Coat

CUSTOM OPTIONS

Contact Vollrath Representative for all options.

Toe Kick Delectrical Outlet

Custom Custom Delectrical Outlet

EXTENDED WARRANTY

Contact Vollrath Representative for details.

ACCESSORIES

See Signature Server Accessories Spec Sheet

Tray Slide, V-rib (Stainless Steel)

□Customer Side □18 Ga □14 Ga □0perator Side □18 Ga □14 Ga

Tray Slide, Tubular (Stainless Steel)

Customer Side
Operator Side

Cutting Board

□Maple Hardwood □White Poly

End Shelf (Stainless Steel)

□Operator Left □Operator Right □Operator Left and Operator Right

Storage Module

□With Doors □Without Doors

Bag in Box

□Stainless Steel □With Doors
□Galvanized □Without Doors

Stationary Legs

□Adjustable 4-5" □4" Fixed □ 6" Fixed

Line Locks


□Line Locks

Approvals Date

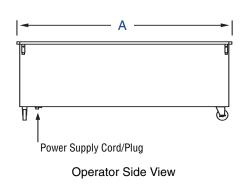
Due to continued product improvement, please consult www.vollrath.com for current product specifications.

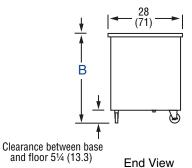
Signature Server[®] Utility Stations with Stainless Steel Counters

DIMENSIONS (Shown in inches (cm))



Top View





Item No.	(A) Length	(B) Height		
37020	00	34 (86)		
36120	28 (71)	30 (76)		
36220	(71)	27 (69)		
37021	46	34 (86)		
36121		30 (76)		
36221	(117)	27 (69)		
37022	00	34 (86)		
36122	60 (152.4)	30 (76)		
36222	(132.4)	27 (69)		
37023	7.4	34 (86)		
36123	74 (188)	30 (76)		
36223	(100)	27 (69)		
98711	88 (224)	34 (86)		

Note: For breath guard and accessory dimensions, see the breath guard and accessory spec sheets on vollrath.com

ELECTRICAL SPECIFICATIONS

		Length In (cm)									
		28 (71)		46 (117)		60 (117)		74 (188)		88 (224)	
	Lighting/Heating Choice	Total Amps	NEMA Plug	Total Amps	Plug	Total Amps	Plug	Total Amps	Plug	Total Amps	Plug
	Heat Strip	4.7	5-15P	5.1	5-15P	9.2	5-15P	12.6	5-15P	13.9	5-20P
	Heat Strip w/ Lights	5.7		7.1		11.2		15.6	5-20P	16.9	5-30P
120	Fluorescent	0.2		0.3		0.6		0.6		0.6	
	Incandescent	1		2		2		2.5	5-15P	3	5-15P
	Infrared	4.2		6.3		8.4		10.5		12.5	

Receptacles

120V ΠG [] []w **NEMA** 5-15R 120V



∏G **NEMA** 5-20R

Note:Electrical specifications apply to utility stations that include a lighting option or heat strips. Base units do not have electrical power.

Note:Standard base with stainless steel countertop has a maximum load capacity of 250 LB (113.4 KG). Contact Vollrath for construction options to support heavier loads.



Outperform every day."

The Vollrath Company, L.L.C.

1236 North 18th Street Sheboygan, WI 53081-3201 U.S.A. Main Tel: 800.624.2051 or 920.457.4851 Main Fax: 800.752.5620 or 920.459.6573 Customer Service: 800.628.0830

© 2018 The Vollrath Company L.L.C.

Technical Services techservicereps@vollrathco.com Induction Products: 800.825.6036 Countertop Warming Products: 800.354.1970

All Other Products: 800.628.0832

Form Number L35360

3/29/18 Printed in USA