





All faucets are NSF/ANSI 61, Annex G low lead compliant

Specifications

Drain

 1-1/2" I.P.S. Threaded drain will fit Dearborn part #8033 slipnut and part #W-573P washer.

Faucet

- "A" 19" deep: backsplash mounted on 4" centers, 3/8" copper leads provided, hot and cold water connections required
- "B" 24" deep: deck mounted on 4" centers, accepts 3/8" sink leads, hot and cold water connections required

Sink Bowl Dimensions

• 11" by 14" by 10-1/4" deep

Legs

- 1-5/8" diameter, 16 gauge stainless steel
- Thermoplastic bullet feet

Materials

 20 gauge stainless steel parts include: all components unless otherwise noted

To view cleaning and care instructions, please visit: https://www.glastender.com/PDF/F-423-011_ss_clean_care.pdf

Project:		AIA#
Item #:	Qty:	SIS#
Model #:		

Three Compartment Sinks

See reverse side for model numbers

Standard Features

- All stainless steel construction and adjustable thermoplastic bullet feet
- One-piece seamless top and backsplash featuring 1/4" radius corners for easy cleaning
- 20 gauge stainless steel fabricated sink bowls
- 11" by 14" by 10-1/4" deep sink bowl with hot and cold water faucet
- Extra wide sink bowl easily accommodates brush washer
- Perforated stainless steel inserts are available to cover sinks when not in use
- One over-flow tube per sink bowl included

Product Information

Three Compartment Sinks feature a one-piece stainless steel top that is seamless all the way through the backsplash. The corrugated drainboards, where included, are a seamless and integral part of the work surface. The seamless welded bowls are 20 gauge fabricated stainless steel. An 'L' or 'R' suffix in the model number designates the location of the sink compartment as left or right when there is only one drainboard.

Accessories				
C-SR-X	Single speed rail, where X is specified as the length in inches			
C-DR-X	Double speed rail, where X is specified as the length in inches			
	84" sink specify two 42" speed rails or for 96" y two 48" speed rails.			
C-LSA-D	Left side splash for 19" (A) deep models			
C-RSA-D	Right side splash for 19" (A) deep models			
C-LSB-D	Left side splash for 24" (B) deep models			
C-RSB-D	Right side splash for 24" (B) deep models			
TR	Towel ring			
03002553	Sink cover, perforated, for C-TS models			

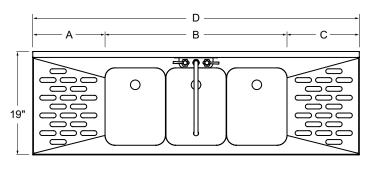
Glastender, Inc. • 5400 North Michigan Road • Saginaw, MI • 48	604-9780
989.752.4275 • 800.748.0423 • Fax 989.752.4444	
www.glastender.com	

Approval/Notes:

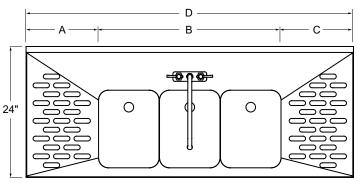
Specifications subject to change without notice. For current specifications please visit our website.

Dimensional Information

"A" Depth-19" Deep Models

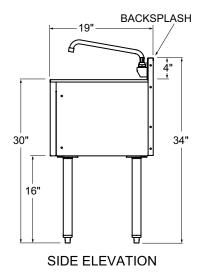


"B" Depth-24" Deep Models

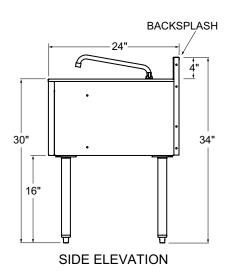


PLAN VIEW PLAN VIEW

"A" Depth-19" Deep Models



"B" Depth-24" Deep Models



19" Deep Models	24" Deep Models	Α	В	С	D	No. of Sink Bowls	Sink Location
C-TSA-36	C-TSB-36	N/A	36"	N/A	36"	3	Center
C-TSA-48L	C-TSB-48L	N/A	36"	12"	48"	3	Left
C-TSA-48R	C-TSB-48R	12"	36"	N/A	48"	3	Right
C-TSA-60	C-TSB-60	12"	36"	12"	60"	3	Center
C-TSA-72	C-TSB-72	18"	36"	18"	72"	3	Center
C-TSA-84	C-TSB-84	24"	36"	24"	84"	3	Center
C-TSA-96	C-TSB-96	30"	36"	30"	96"	3	Center

